

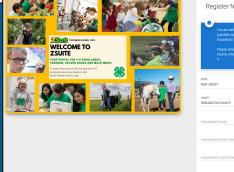
Enrolling in NJ 4-H with Zsuite

These directions will walk you through the steps for enrolling in New Jersey 4-H.

SETTING UP YOUR HOUSEHOLD



Go to https://4h.zsuite.org and select Sign Up.

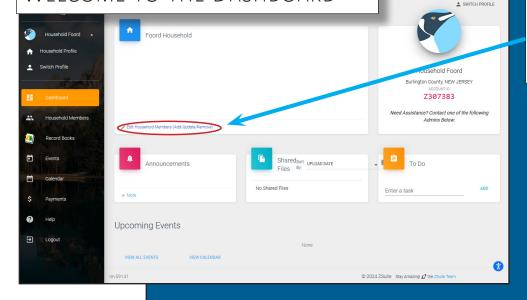


Enter information for your household.

Your household is where 4-H members will be grouped. Click Let's Go when done.



WELCOME TO THE DASHBOARD



Your browser will open to your Zing Suite dashboard.

Click *Edit Household* to begin a 4-H enrollment.

Announcements—your county, or the State 4-H Office, will post 4-H announcements about upcoming 4-H events or activities here.

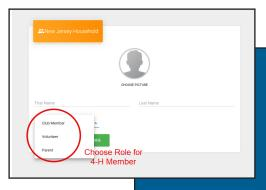
Stay tuned!

Shared Files—documents that may be useful to 4-H members in your household.

To Do—this section allows you, or the 4-H Office to list 4-H related tasks that need to be completed. This may include reminders to register for events or submit a record book.

Cooperating Agencies: Rutgers, The State University of New Jersey, U.S. Department of Agriculture, and Boards of County Commissioners. Rutgers Cooperative Extension, a unit of Rutgers New Jersey Agricultural Experiment Station, in an equal opportunity program provider and employer.

Enrolling as a 4-H Volunteer



When you add a 4-H member record to your household, you'll choose a role:

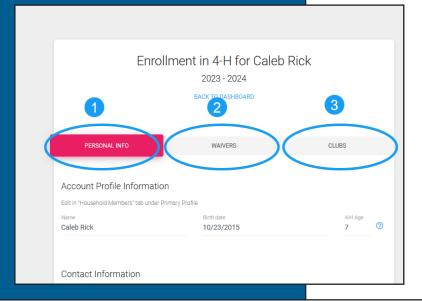
- Club Member,
- Volunteer,
- Parent (not enrolled).

Next, you'll complete three sections:

- 1. Personal Information
- 2. Waivers
- 3. Clubs (and projects)

Personal Information

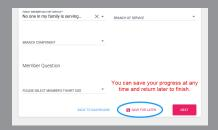
- Contact Information for the member
- Demographic Information: geographic, ethnicity, race, and gender
- Emergency Contact Information (1, required and 2, optional)
- Military Service of Family
- Volunteer Questions



Save and Come Back!

You can save your enrollment at any time and come back later to complete it.

Scroll to the bottom of the screen and select **Save**

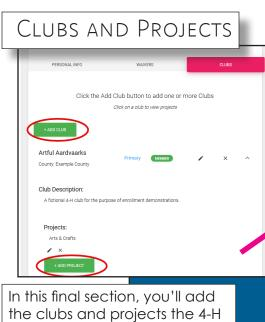


WAIVERS

Information and agreements required for participation in 4-H

- Volunteer Screening
 - References (1, 2, 3)
- Health Form (Allergies)
- 4-H Media Release
- 4-H Code of Conduct
- Adult Release of Liability
- Photo Submission Release

Some waivers reference events yet to come, you will have the opportunity to review these in conjunction with registration for the event.



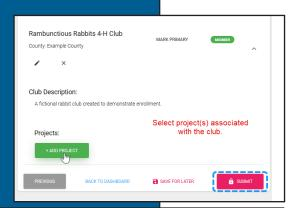
member will participate in.

Click on Add Club.

Choose a Club Select the club EXAMPLE COUNTY Rambunctious Rabbits 4-H Club

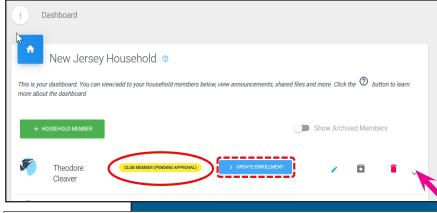
Select the county where the club is based and then select the club.

When done, click Add.



Next, you'll add projects for your club. Add all those the 4-H member will be participating in. (If you have questions on which projects to choose, check with your club leader or your county 4-H Office.)

After you've added all your clubs and projects, click Submit.

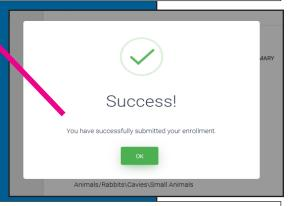


Back at the Dashboard you can see the status of your enrollment and add family members to your household profile.

If you need to make changes to your submission, click Update Enrollment.

County 4-H staff will review your enrollment and contact you with any questions. You'll receive an email when you're enrolled.

Thank you for joining New Jersey 4-H!



You'll get a screen confirming your entry, click OK.

